Xpert® MTB/RIF Cartridge Preparation - Expectorated Sputum Sample

Refer to the package insert for detailed instructions, precautions, and warnings.

For a copy of the Safety Data Sheet, visitwww.cepheid.com or www.cepheidinternational.com



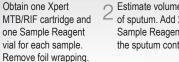
US office

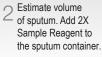
(888) 838-3222, Option 2 techsupport@cepheid.com

European office

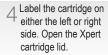
+33 563 82 53 19

support@cepheideurope.com





3 Close container tightly and shake vigorously 10 to 20 times or vortex 10 seconds. Incubate at room temperature for a total of 15 minutes. Between 5 and 10 minutes into the incubation period, shake vigorously 10 to 20 times or vortex again for at least 10 seconds.



5 Aspirate the liquefied sam liquefied sample up to or just above the 2ml line on the pipette.

6 Empty the pipette into the sample chamber.

Close the Xpert cartridge lid.

Start the test within the timeframe specified in the package insert.

Cepheid_®

A better way.

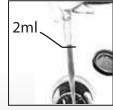






Note: One back and forth motion equals one shake.









© 2013 Cepheid 301-1778. Rev. B .1 June 2013