Xpert EV Cartridge Preparation

Refer to the package insert for detailed instructions, precautions, and warnings.

For a copy of the MSDS, visit www.cepheid.com or www.cepheidinternational.com

Cepheid Technical Support

US office (888) 838-3222, Option 2 techsupport@cepheid.com


European office +33 563 82 53 19 support@cepheideurope.com



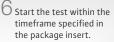
Obtain one cartridge, three ampoules, and one vial for each sample.

2 Open the cartridge lid.

3 Open, and then add ampoule 1 into 1, ampoule 2 into 2, and ampoule 3 into 3.

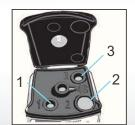


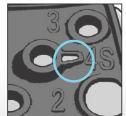














© 2012 Cepheid 301-0070 Rev. A January 2012